

DAILY SPICES REPORT

28 May 2024

- JEERA
- DHANIYA
- TURMERIC



Kedia Stocks & Commodities Research Pvt. Ltd.



Research Advisory | White Labelling | Digital Marketing

Daily Spices Update

28 May 2024

NCDEX Future Market Update

Commodity	Expiry	Open	High	Low	Close	% Change
TURMERIC	20-Jun-24	20,214.00	20,430.00	19,708.00	19,838.00	-0.67
TURMERIC	20-Aug-24	20,888.00	21,058.00	20,350.00	20,446.00	-0.71
JEERA	20-Jun-24	29,240.00	29,240.00	28,355.00	28,590.00	-2.72
JEERA	19-Jul-24	28,500.00	28,500.00	27,505.00	27,725.00	-3.13
DHANIYA	20-Jun-24	7,592.00	7,630.00	7,480.00	7,518.00	-1.26
DHANIYA	19-Jul-24	7,700.00	7,726.00	7,600.00	7,622.00	-1.12

Spot Market Update

Commodity	Place	Price	% Chg
Jeera	उंझा	29,446.85	-1.07
Jeera	जोधपुर	30,400.00	0
Dhaniya	गोंडल	7,622.05	0.55
Dhaniya	कोटा	7,886.05	-0.7
Turmeric (Unpolished)	निजामाबाद	17,345.75	1.86
Turmeric (Farmer Polished)	निजामाबाद	18,335.05	1.93

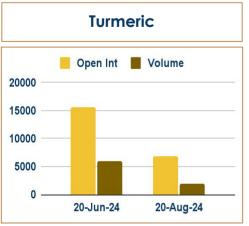
Currency Market Update

KEDIA ADVISORY

Currency	Country	Rates
USDINR	India	83.12
USDCNY	China	7.24
USDBDT	Bangladesh	117.32
USDHKD	Hongkong	7.81
USDMYR	Malaysia	4.69
USDAED	UAE	3.67
EURUSD	Europe	1.09

Open Interest Snapshot

Commodity	Expiry	% Change	% Oi Change	Oi Status
TURMERIC	20-Jun-24	-0.67	-1.99	Long Liquidation
TURMERIC	20-Aug-24	-0.71	5.68	Fresh Selling
JEERA	20-Jun-24	-2.72	-5.02	Long Liquidation
JEERA	19-Jul-24	-3.13	21.25	Fresh Selling
DHANIYA	20-Jun-24	-1.26	-7.07	Long Liquidation
DHANIYA	19-Jul-24	-1.12	44.84	Fresh Selling



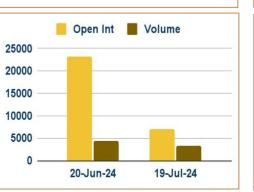
Disclaimer: http://bit.ly/2ziDavw



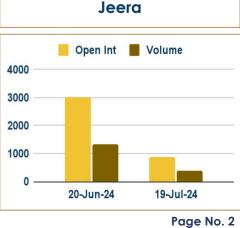
in @kediaadvisory

Dhaniya

OI & Volume Chart



🕥 /kediaadvisory



(i) @kediaadvisory



Technical Snapshot



SELL JEERA JUN @ 28800 SL 29200 TGT 28400-28000. NCDEX

Spread	JEERA JUL-JUN	-865.00					
Observa	tions						
Jeera trac	ding range for the day is 27	7840-29620.					
Jeera dropped on profit booking after prices rose arrival pace has started slowed down							
Global bu	yers preferred Indian jeerc	with tightening c	global supplies.				
New arrive since last		since last 20-25 d	ays and new arrive	als have started in Rajasthan o	oslc		

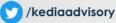
In Unjha, a major spot market, the price ended at 29446.85 Rupees dropped by -1.07 percent.


Trading Levels

Commodity	Expiry	Close	R2	R1	PP	S1	S2
JEERA	20-Jun-24	28,590.00	29620.00	29110.00	28730.00	28220.00	27840.00
JEERA	19-Jul-24	27,725.00	28910.00	28320.00	27910.00	27320.00	26910.00

Disclaimer: http://bit.ly/2ziDavw









Technical Snapshot



BUY DHANIYA JUN @ 7450 SL 7350 TGT 7550-7650. NCDEX

Spread DHANIY	YA JUL-JUN 104.00
Observations	
Dhaniya trading ra	ange for the day is 7392-7692.
Dhaniya prices dro	opped due to good arrivals in major markets.
Daily arrival of 4000	00 bags witnessed in Ramganj mandi and around 20000 to 30000 bags coming in Kota.
Traders are reportir	ng decline in yield highlighting the challenges faced in coriander cultivation
In Gondal, a major	r spot market, the price ended at 7622.05 Rupees gained by 0.55 percent.

Trading Levels

Commodity	Expiry	Close	R2	R1	PP	S1	S2
DHANIYA	20-Jun-24	7,518.00	7692.00	7604.00	7542.00	7454.00	7392.00
DHANIYA	19-Jul-24	7,622.00	7776.00	7700.00	7650.00	7574.00	7524.00

Disclaimer: http://bit.ly/2ziDavw





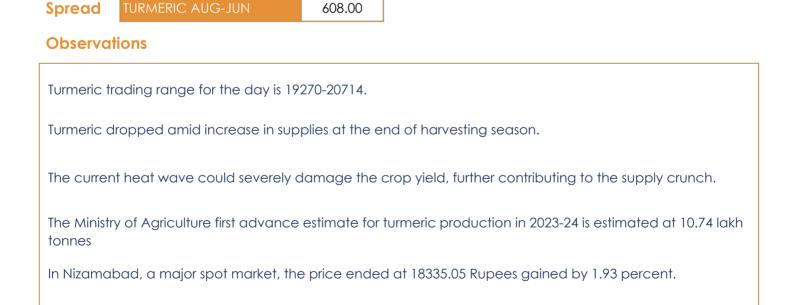




Technical Snapshot



SELL TURMERIC JUN @ 20000 SL 20300 TGT 19600-19300. NCDEX



Trading Levels


Commodity	Expiry	Close	R2	R1	PP	S1	S2
TURMERIC	20-Jun-24	19,838.00	20714.00	20276.00	19992.00	19554.00	19270.00
TURMERIC	20-Aug-24	20,446.00	21326.00	20886.00	20618.00	20178.00	19910.00

Disclaimer: http://bit.ly/2ziDavw

kediaadvisory.com



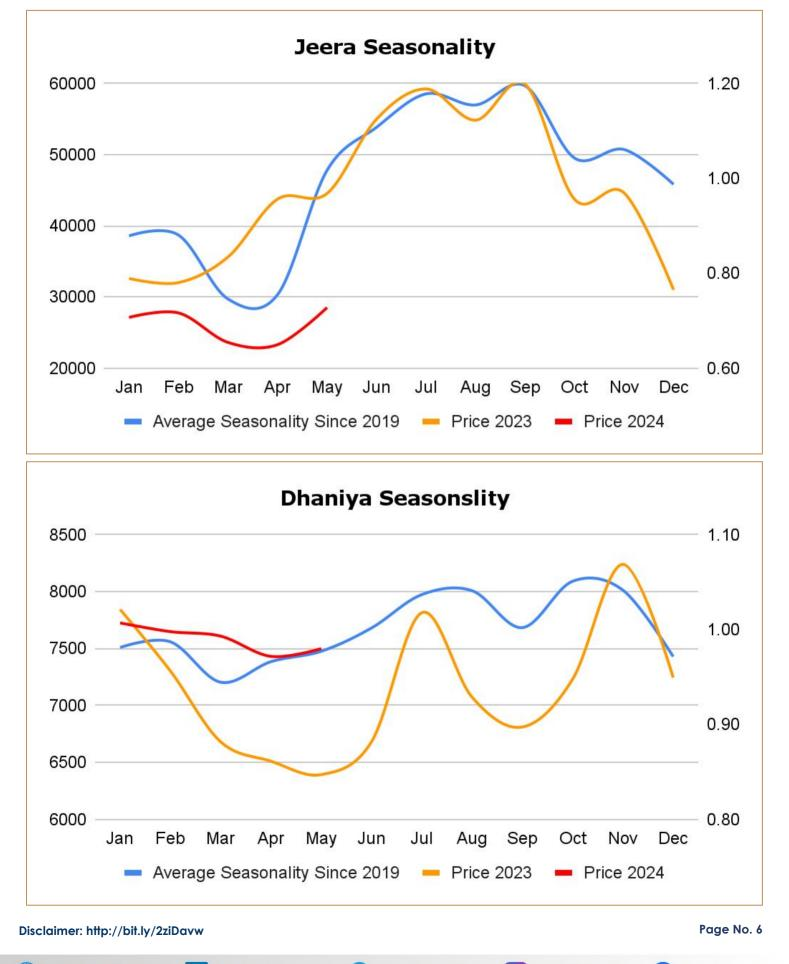






Seasonality 28 May 2024

KEDIA ADVISORY



(i) @kediaadvisory

/kediaadvisory

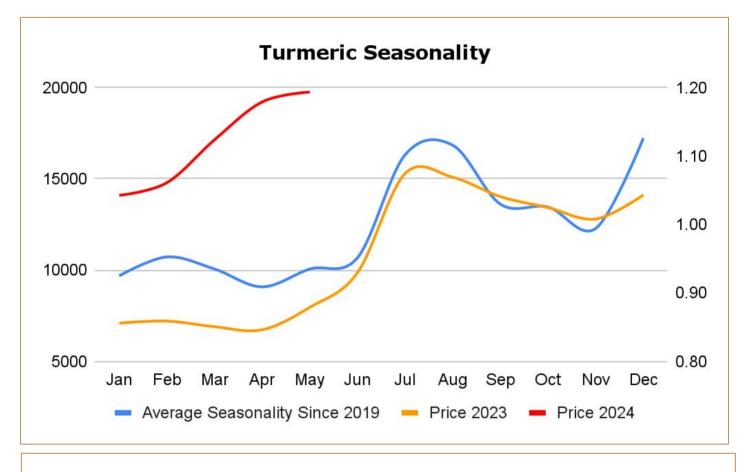
Seasonality 28 May 2024

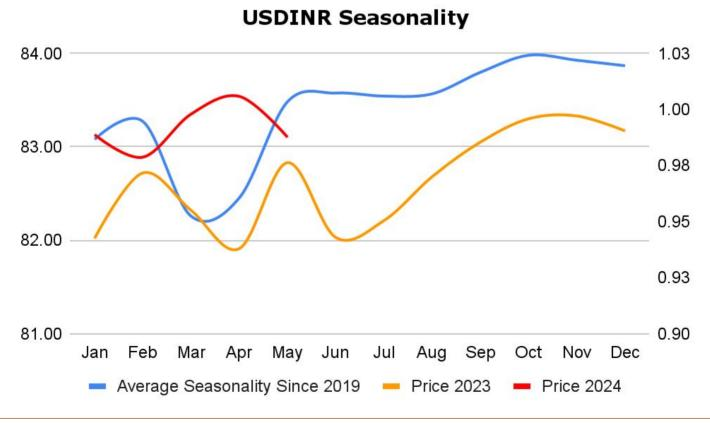
Disclaimer: http://bit.ly/2ziDavw

in @kediaadvisory

kediaadvisory.com

KEDIA ADVISORY





/kediaadvisory
Ø (kediaadvisory)

This Report is prepared and distributed by Kedia Stocks & Commodities Research Pvt Ltd. Our SEBI REGISTRATION NUMBER - INH000006156. for information purposes only. The recommendations, if any, made herein are expressions of views and/or opinions and should not be deemed or construed to be neither advice for the purpose of purchase or sale through KSCRPL nor any solicitation or offering of any investment /trading opportunity. These information/opinions/ views are not meant to serve as a professional investment guide for the readers. No action is solicited based upon the information provided herein. Recipients of this Report should rely on information/data arising out of their own investigations. Readers are advised to seek independent professional advice and arrive at an informed trading/investment decision before executing any trades or making any investments. This Report has been prepared on the basis of publicly available information, internally developed data and other sources believed by KSCRPL to be reliable. KSCRPL or its directors, employees, affiliates or representatives do not assume any responsibility for or warrant the accuracy, completeness, adequacy and reliability of such information/opinions/ views. While due care has been taken to ensure that the disclosures and opinions given are fair and reasonable, none of the directors, employees, affiliates or representatives of KSCRPL shall be liable for any direct, indirect, special, incidental, consequential, punitive or exemplary damages, including lost profits arising in any way whatsoever from the information/opinions/views contained in this Report. The possession, circulation and/or distribution of this Report may be restricted or regulated in certain jurisdictions by appropriate laws. No action has been or will be taken by KSCRPL in any jurisdiction (other than India), where any action for such purpose (s) is required. Accordingly, this Report shall not be possessed, circulated and/ or distributed in any such country or jurisdiction unless such action is in compliance with all applicable laws and regulations of such country or jurisdiction. KSCRPL requires such a recipient to inform himself about and to observe any restrictions at his own expense, without any liability to KSCRPL. Any dispute arising out of this Report shall be subject to the exclusive jurisdiction of the Courts in India.

DISCLAIMER

201 Int 11 11 11

KEDIA ADVISORY

KEDIA STOCKS & COMMODITIES RESEARCH PVT LTD

Mumbai, India SEBI REGISTRATION NUMBER - INH000006156 For more details, please contact: +91 93234 06035 / 96195 51022 Email: info@kediaadvisory.com

Regd.Off.: 1, 2, 3 & 4, 1st Floor, Tulip Bldg, Flower Valley Complex, Khadakpada Circle, Kalyan-(W), Mumbai-421301